En

YEAR **7**


3-4

English test

Reading answer booklet Flying High

Last name

School



Remember

- Your teacher will tell you how long you have for this test, including reading time.
- You should wait until you are told to start work in this booklet.
- The booklet contains different types of questions. The spaces for answers and the number of marks indicate how much you need to write.
- When a question includes a page reference, you should refer to the text on that page to help you with your answer.
- Ask your teacher if you are not sure what to do.

For marker's use only

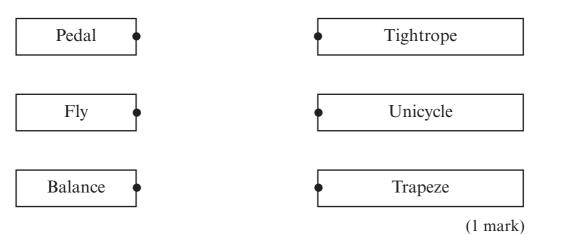
	Page	Marks
	3	
	5	
	7	
	9	
	11	
	13	
http	s://www ¹ .5ATs-Pap TOTAL	ers.co.uk
	TOTAL	

Sourced from SATs-Papers.co.uk

Part 1

Questions 1-13 are about Circus for Young People (pages 4-5).

1. Draw lines to match the following movements to the appropriate activity.



2. Look at the second paragraph.

Who should you be taught by if yo	u want to become a good circus performer?	
	(1 mark)	Q_2

3. Why is it safer to learn circus skills at the circus school?

Tick two.

It's in your home town.	
You use the latest safety equipment.	
You learn to fly through the air.	
You keep your feet on the ground.	
You learn in a supportive environment.	

	(1 mark)
Vhic	ch two skills do you have to do as part of a group?
Tick	two.
numa	an pyramid
cartw	vheel
towe	r
hand	stand
juggl	ing
	(1 mark)
What	t is one advantage of learning to juggle, according to the text?
	(1 mark)
a)	What do you need to learn before beginning three-ball juggling?
	(1 mark)
b)	What must you learn before beginning the flying trapeze?
	(1 mark)

8. Match the following people to the course that would interest them the most.

I am quite good at cartwheels.	Trapeze
I will be able to practise at home.	• Acrobatics
I am daring.	Juggling (1 mark) 08

9. Look at the *Static Trapeze* section.

What do the words *smile through gritted teeth* mean?

Tick one.

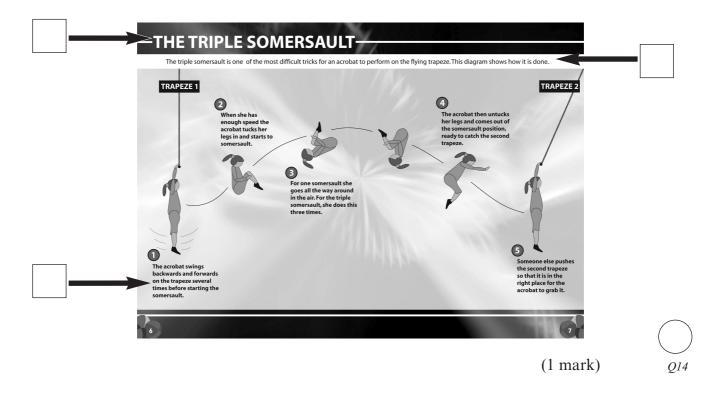
The performer is always happy.		
The performer has upper body strength.		
The performer pretends that it is easy.		
The performer has strong teeth.		
	(1 mark)	Q9

10.	Look again at pages 4 and 5.					
	What are three benefits of lear	ning circu	us skills?			
	Tick three.					
	team building					
	you can do dangerous things					
	keeping your brain active					
	you can go to the circus					
	making costumes					
	physical fitness				(2	
					(2 marks)	Q10
11.	Tick to show if the following a	are true o	r false.			
	The first one has been done for	r you.				
			T	F		
	You must be an expert to start	classes.		1		
	It's best to start with lots of co	ourses.				
	You can work on a trapeze wit	h a frienc	1.			
	You can only juggle with balls.					
	Courses run for half a school t	term.			(0.1.)	
					(2 marks)	Q11

2	
	(2 marks)
What is the purpose of this text?	
Tick one.	
to make people visit the circus	
to encourage people to join circus skills classes	es
to explain how to juggle	
to encourage you to practise your skills	
	(1 mark)

Questions 14–17 are about *The Triple Somersault* (pages 6–7).

- **14.** Put a letter in each box to label the different parts.
 - A Introduction
 - B-Stages
 - C Title



15. Why does the acrobat swing backwards and forwards on the trapeze before starting the somersault?

(1 mark)

16.	At which stage does the acrobat stop holding h	er legs?		
	Write the number.			
			(1 mark)	Q16
17.	Why is the acrobat shown six times on the diag. Tick one .	ram?		
	because she is doing it in slow motion			
	to show that she spins round six times			
	because there are six acrobats			
	to show the different stages of the somersault			
			(1 mark)	Q17

Par	Questions 18–29 are about <i>The Catch</i> (pages 8–11).	
18.	Look at page 8.	
	Find and copy a phrase that tells you that Gino was cross with his sister at beginning.	t the
	(1 mark)	
9.	How did Bella first realise her mother had injured herself?	
	Tick one.	
	Bella saw her mother on the floor.	
	Her mother needed a hand to get up.	
	Bella heard a moan.	
	Her mother's face was twisted in pain.	
	(1 mark)	
0.	Look at pages 8 and 9.	
	When Bella found her mother had been injured, what did she do to help h	er?

Write **two** things.

1		
2		
	(2 == 0 = 1 = a)	020

(2 marks)

21. Look at page 9.

After Mia twisted her ankle, Franco and Bella came up with different suggestions for what to do about the show.

Complete the bubbles to show what Franco and Bella suggested.

Franco:	Bella:
	Q2 A
(1 mark)	(1 mark) $Q2$


22. Look at page 9.

Why is Bella's mother so determined that the show should go ahead? Explain as fully as you can.

		(2 marks)

23.	Eventually, Franco nodded. (pag	ge 10)			
	What does the word eventually	tell you	u?		
	Tick one.				
	that it was four hours later				
	that he didn't decide straight av	way			
	that he wasn't interested				
	that he was angry with Bella				
				(1 mark)	Q23
24.	Why does the author include in popcorn and candyfloss and the				
	Tick one.				
	to make it funny				
	to describe the audience				
	to build atmosphere				
	to explain what it looked like				
				(1 mark)	Q24

25. Fill in the thought bubble to show what Bella might be thinking as she waits to perform.



26. *she felt her brother's hands snap on to her wrists* (page 11)

Why does the author use the word *snap*?

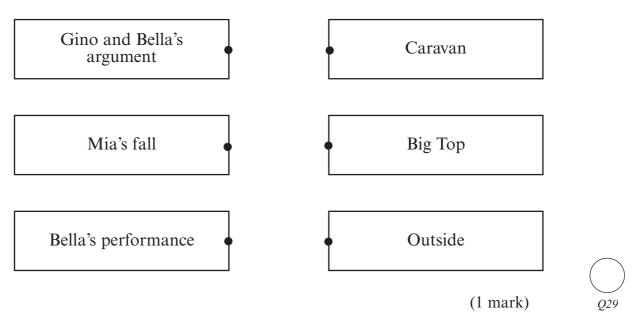
Tick one.

to show she was swinging	
because she gasped loudly	
to show that he grabbed tightly	
to show that he graceed tightly	

because the trapeze broke

	(1 mark)
You're a star' (page 11)	
Explain why Gino says this.	

29. Draw lines to match the following events with where they took place in the story.

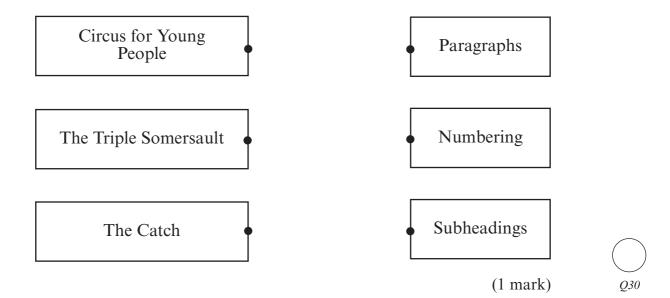


(2 marks)

Q28

Question 30 is about the whole booklet.

30. Draw lines to match each text to the organisational feature used.



Acknowledgements Illustrations for front cover, question 21 and question 25 by Celia Canning